Since

HCAL

Hamilton Enhanced Canadian Bank ETF



YIELD %

5.61%

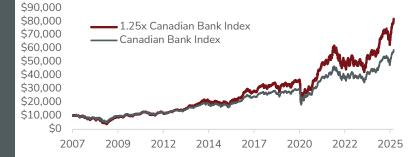
Higher Income and Growth Potential

The **Hamilton Enhanced Canadian Bank ETF (HCAL)** is designed for higher dividends and higher long-term returns.

HCAL Highlights

- Exposure to Canada's big-6 banks with modest 25% leverage to enhance growth potential and yield
- Yield of 5.61%, paid monthly
- Similar volatility to the big-6 Canadian banks²

Benefits of Modest Leverage Since 2007¹

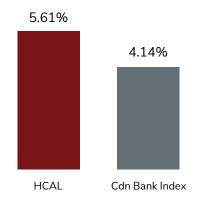


Returns

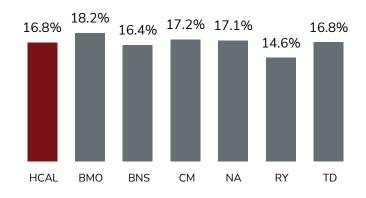
						Sirice	
1 mo	3 mo	6 mo	1 yr	3 yr*	5 yr*	Inception*	
4.7%	18.8%	12.6%	45.5%	15.9%	-	20.1%	

^{*}Annualized

Higher Yield¹



Similar Volatility vs. Big-6 Banks^{1,2}





Hamilton Enhanced Canadian Bank ETF



Investment Objective³

HCAL is designed to track 1.25x the returns of the Solactive Equal Weight Canada Banks Index, investing in Canadian banks — using modest 25% cash leverage. HCAL does not use derivatives.

Reasons to Invest in HCAL



Equal-weight exposure to Canada's "Big Six" banks



Modest leverage of 25% increases dividend yield and growth potential



5.61% yield with monthly distributions

Holdings					
Hamilton Canadian Bank Equal-Weight Index ETF (HEB)	123.9%				
HEB COMPONENTS:					
National Bank of Canada	17.5%				
Canadian Imperial Bank of Commerce	17.3%				
Toronto-Dominion Bank	17.2%				
Royal Bank of Canada	16.3%				
Bank of Montreal	15.9%				
Bank of Nova Scotia	15.8%				
Fund Dotaila					

Fund Details					
Ticker	HCAL				
Exchange	TSX				
Management Fee	0.65%				
Inception Date	October 14, 2020				
Investment Style	Index-Based				
Distributions	Monthly				
Assets	\$594,286,944				
Risk Rating	High				
Auditor	KPMG LLP				



Hamilton Enhanced Canadian Bank ETF



Disclaimers

Commissions, management fees and expenses all may be associated with investments in exchange traded funds (ETFs) managed by Hamilton ETFs. Please read the prospectus before investing. The indicated rates of return are the historical annual compounded total returns including changes in per unit value and reinvestment of all dividends or distributions and does not take into account sales, redemptions, distribution or optional charges or income taxes payable by any securityholder that would have reduced returns. Only the returns for periods of one year or greater are annualized returns. ETFs are not guaranteed, their values change frequently and past performance may not be repeated. The yield is an estimate of the annualized yield an investor would receive if the most recent distribution remained unchanged for the next 12 months, stated as a percentage of the price per unit on the as at date. The yield calculation excludes any additional year end distributions and does not include reinvested distributions.

- 1. Canadian Bank Index is the Solactive Equal Weight Canada Banks Index (SOLCBEW). Since March 16, 2007, as at June 30, 2025. Used to illustrate the effects of compound growth. It is not intended to reflect future returns on investments in the ETF. The index performance returns are for illustrative purposes only, and the returns do not reflect any management fees, transaction costs or expenses. Investors cannot invest directly in an index. Source: Bloomberg, Hamilton ETFs; 2. Volatility is the annualized standard deviation of daily returns since Oct 14, 2020. As at June 30, 2025. Source: Bloomberg, Hamilton ETFs;
- 3. Effective April 14, 2023, the investment objective of the Hamilton Enhanced Canadian Bank ETF (HCAL) was changed to equal weight exposure from its prior mean reversion approach. In certain markets, the current approach is expected to outperform the prior. Please refer to the disclosure documents of HCAL at www.hamiltonetfs.com.